Discussion started: 25 April 2019 © Author(s) 2019. CC BY 4.0 License.





Base cations in the soil bank. Non-exchangeable pools may sustain centuries of net loss to forestry and leaching.

Nicholas P. Rosenstock¹, Johan Stendahl², Gregory van der Heijden³, Lars Lundin⁴, Eric McGivney⁵, Kevin Bishop⁴, Stefan Löfgren⁴.

¹Center for Environmental and Climate Research, Lund University, Lund, 232 62, Sweden

Correspondence to: Nicholas P. Rosenstock (rosenstockn@gmail.com)

15 Abstract. Accurately quantifying soil base cation pools is essential to interpreting the sustainability of forest harvests from element mass-balance studies. The soil exchangeable pool is classically viewed as the bank of "available" base cations in the soil, withdrawn upon by plant uptake and leaching and refilled by litter decomposition, atmospheric deposition and mineral weathering. The operational definition of this soil bank as the exchangeable (salt-extractable) pools ignores the potential role of "other" soil nutrient pools, including microbial biomass, clay interlayer absorbed elements, and calcium oxalate. These pools can be large relative to "exchangeable" pools. Thus neglecting these other pools in studies examining the sustainability of biomass extractions, or need for nutrient return, limits our ability to gauge the threat or risk of unsustainable biomass removals. We examine a set of chemical extraction data from a mature Norway spruce forest in central Sweden, and compare this dataset to ecosystem flux data gathered from the site in previous research. The 0.2 M HCl extraction released large pools of Ca, K, Mg, and Na, considerably larger than the exchangeable pools. Where net 25 losses of base cations are predicted from biomass harvest, exchangeable pools may not be sufficient to support more than a single 65-year forest rotation, but acid-extractable pools are sufficient to support many rotations of net-ecosystem losses. We examine elemental ratios, soil clay and carbon contents, and trends with depth of these pools to identify the likely origin of the HCl-extractable pool. No single candidate compound class emerges as very strongly supported by the data to be likely to constitute the majority of the HCl-extractable fraction; a combination of microbial biomass, fine grain, potentially shielded, easily weatherable minerals, and non-structural clay interlayer bound potassium may explain the size

and distribution of the acid extractable base cation pool. Sequential extraction techniques and isotope exchange

identity of and flux rates through these important, and commonly overlooked, nutrient pools.

measurements should be further developed and, if possible, complemented with spectroscopic techniques to illuminate the

35

² Department of Soil and Environment, Swedish University of Agricultural Sciences, Box 7014, 750 07 Uppsala, Sweden

³INRA UR 1138, Bioge ochimie des Ecosyste`mes Forestiers, FR-54280 Champenoux, France ⁴Department of Aquatic Sciences and Assessment, Swedish University of Agricultural Sciences, P.O. Box 7050, 750 07

Uppsala, Sweden

⁵Department of Environmental Science and Analytical Chemistry (ACES), Stockholm University, 106 91 Stockholm, Sweden

Manuscript under review for journal SOIL

Discussion started: 25 April 2019 © Author(s) 2019. CC BY 4.0 License.



25



1 Introduction

1.1 Importance of soil base cation pools for sustainable land use.

In an attempt to decrease net CO₂ emissions and to meet the increasing demand for woody biomass products and energy, some forest policies encourage the intensification of biomass extraction from forest ecosystems (Royo et al., 2012; Lauri et al., 2014; Kazagic et al., 2016). These practices may severely impact soil fertility, especially in forest ecosystems where nutrient availability may be low (Feller, 2005; Kreutzweiser et al., 2008; Thiffault et al., 2011; Achat et al., 2015). For example, in the USA it has been projected that increased biomass harvest for biofuels will markedly increase the area of managed forest that will experience net nutrient losses due to biomass export: from 17 to 50% of the total forest area for Ca, 20 to 57% for K and 16 to 45% for Mg (de Oliveira Garcia et al., 2018). Similar concerns have been raised in other countries, including Sweden (Akselsson et al., 2007a), Belgium (Vangansbeke et al., 2015), Finland (Aherne et al., 2012) and Germany (Knust et al., 2016). Quantifying sustainable levels of biomass extraction, such that soils are not progressively impoverished and productivity can be maintained without nutrient inputs, is therefore a major concern for forest managers and policy makers (Lucas et al., 2014; Achat et al., 2015). The pressures on plant-available base cations result not only from increased harvest intensity, but also from continued atmospheric nitrogen and sulfur deposition (Iwald et al., 2013; McGivney et al., 2019), and elevated atmospheric concentrations of CO₂ (Duval et al., 2012; Terrer et al., 2016).

The nutrient mass balance (*i.e.* input-output budget) approach is commonly used to estimate the net gain or loss of nutrient elements in the soil or ecosystems under different management and climate scenarios (Akselsson et al., 2007a; Knust et al., 2016; de Oliveira Garcia et al., 2018). This mass-balance approach typically accounts for inputs via atmospheric deposition and the weathering of primary minerals as well as secondary clay minerals, and exports occur via leaching and biomass removals (Nilsson *et al.*, 1982; Van Breemen *et al.*, 1984). Under this definition, the mass balance equation estimates the change in nutrient content in a "source and sink" reservoir of the soil. For base cations, this "source and sink" reservoir is assumed to be the pool of Mg, Ca, Na and K stored in the soil as exchangeable cations adsorbed on the cation exchange complex. This quantity is conventionally measured by ion-exchange soil extractions using concentrated salts (salt-extractable exchangeable pools; Akselsson et al., 2007a; Vangansbeke et al., 2015; Knust et al., 2016).

Accurate estimates of soil nutrient stocks are important for policies on sustainable levels of biomass extraction levels or critical loads, i.e. the maximum level of atmospheric pollutant deposition that will not damage sensitive aspects of the ecosystem, as well as for determining the maximum level of forest biomass harvest, the "critical biomass harvest" that will not result in unacceptable soil and stream acidification (Akselsson & Belyazid, 2018). The net balance of nutrients between influx and efflux in an ecosystem or soil can only be meaningfully interpreted in the context of the magnitude of soil nutrient reserves. If, for example, whole-tree harvesting results in a net decrease of soil Ca, it is equally important to know if this loss is likely to result in significant reductions in the availability of Ca to plants in 1, 10 or 100 forest rotations as it is to know whether that balance is positive or negative.

35 1.2 Use of salt-extractable pools in ecosystem mass-balance studies

Base cation nutrient reserves in soil are commonly estimated by measuring salt-extractable quantities, commonly with barium and ammonium salts as extractants, to represent what is available to plants (Skinner et al., 2001; McLaughlin and Philips, 2006; Brandtberg and Olsson, 2012; Zetterberg et al., 2016). However, on timescales of years to decades, salt-extractable base cation reserves in the soil do not appear to accurately predict what is available for leaching or biological uptake (Mengel and Rahmatullah, 1994; Bailey et al., 2003; Hamburg et al., 2003; Lucash et al., 2012). This may be due to the presence of other significant pools of base cations in the soil, which are not salt-extractable, but which contribute to the

Manuscript under review for journal SOIL

Discussion started: 25 April 2019 © Author(s) 2019. CC BY 4.0 License.





plant-available pools of base cations. Calcium in known to form insoluble complexes with organic compounds such as oxalate anion, which are not salt-extractable (Dauer et al. 2014), but these complexes may be available to plants and microbes over relatively short timescales. The microbial biomass of the soil is quite large, has considerably higher nutrient concentrations than bulk organic matter, and turns over very rapidly, and may thus represent a significant pool of available base cations that is missed in salt extractions (Yamashita et al., 2014, Lorenz et al. 2010, van der Heijden et al. 2014). Aluminium and iron oxides and hydroxides may also directly or indirectly (via organic matter or phosphate bridges) adsorb base cations (Kinniburgh et al., 1976; Grove et al., 1981). For example, in a highly weathered tropical soil, Hall and Huang (2017) showed that a significant amount of Mg, Ca and K was sequestered in Fe (hydr)oxide secondary mineral phases and that the microbial dissolution of these phases increased the concentrations of weak-acid extractable cations.

Significant stocks of soil potassium may be stored in the interlayers of clay minerals (Sparks, 1987). This pool of interlayer K is not accounted for by salt-extractable exchangeable cations but may be quite significant for plant nutrition: Falk Øgaard and Krogstad (2005) showed that interlayer K accounted from 26% to 43% of K uptake in grassland ecosystems. Not accounting for these additional pools of base cations in the soil may explain why mass balance models often fail to reproduce the empirically measured change in salt-extractable exchangeable pools (Löfgren et al 2017; van der Heijden et al. 2014).

Measurements of salt-extractable base cations may be complemented by soil extractions using strong acids. Aqua Regia, HF, or lithium metaborate fusion extract the total or near total reserves of elements, which may then be used to i) estimate the relative distribution of minerals in the soil (Posch and Kurz, 2007), and ii) estimate the mineral weathering flux based on assumptions of weathering kinetics derived from laboratory dissolution experiments (Warfvinge and Sverdrup, 1992). Moderately concentrated (defined here as 0.1 M -1 M) strong acid extractions (primarily HCl, but also HNO₃) have been used to extract nutrient elements from soil organic matter (e.g. Ca from Ca-oxalate; Dauer et al. 2014), secondary minerals (e.g. K from clay interlayers; Simonsson et al., 2016) and relatively labile or easily weathered primary minerals (e.g. Ca from apatite, Mg from biotite; Blum et al., 2002; Lucash et al., 2012). However, these extractions are non-specific, and will dissolve a range of secondary minerals, likely release microbial nutrient pools, and partially dissolve non-target granite-derived tectosilicate minerals.

1.3 Study objective

In order to examine the potential importance of non-exchangeable sources of base cations in relation to net losses of base cations from forest harvesting we utilized published data from a particularly well-studied forest site at Kindla, Sweden to form a mass balance budget of base cations under different harvest scenarios, and compared annual losses, where

30 predicted, to base cation pools in the soil as defined by different extractants. The potential for stem-only or whole-tree harvesting to result in net losses of base cations was examined, then these estimated losses were compared to extraction-defined (distilled water, BaCl₂ 0.1 M, HCl 0.2 M, HCl 0.5 M, and Aqua Regia) base cation pools to estimate the number of harvest rotations of net nutrient losses these pools could potentially buffer against. The aim of this paper is to discuss i) what additional pools of base cations in the soil may actively contribute to the "source and sink" pool, ii) how important in terms of size these additional pools can be and iii) how these additional pools may contribute to replenishing plant-available pools over time and under different management scenarios.

2 Methods

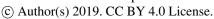
2.1 Study area

Kindla is a catchment within the Swedish national integrated monitoring program (Löfgren et al 2011) and a core site in

40 LTER Europe (https://deims.org/search/all/Kindla). The monitoring was initiated in 1995 and is related to the Convention

Manuscript under review for journal SOIL

Discussion started: 25 April 2019







"Long-Range Transboundary Air Pollution – LRTAP 1979" (UN/ECE) and the International Cooperative Program on Integrated Monitoring of Air Pollution Effects on Ecosystems (ICP-IM,

https://www.unece.org/env/lrtap/workinggroups/wge/im.html). It focuses specifically on the monitoring of physical, chemical as well as biological processes in time and space to increase the knowledge on causes of ecosystem changes (Starr, 2011). Data from the Kindla catchment are used for biogeochemical process evaluations (see e.g. articles in Starr, 2011), status and trend assessments (e.g. Vuoremaa et al. 2018) as well as model exercises (e.g. Zetterberg et al. 2014, McGivney et al. 2019). The Kindla site is also designated as one Critical Zone Observatory and in this article, we evaluate data from Kindla soils collected and analysed within the EU Fp7 project Soil Transformations in European Catchments (SoilTrEC, Banwart et al. 2011). The study was initiated due to lack of forest harvest induced depletion of the exchange Ca and Mg pools even though mass-balances calculations indicated such declines should occur (Olsson & Lundin, 1990).

The forest examined at Kindla is a naturally regenerated, uneven-aged Norway Spruce (*Picea abies*, L.) forest, which has been minimally affected by forestry activities during the last century. Granitic bedrock is overlain by till soils of the same geological origin. Soils from three proximate forest plots were sampled from the Kindla catchment (59°05′ N 12°01′ E; Löfgren *et al.*, 2011). The three plots cover an elevation gradient from 300-320 m.a.s.l. over a distance of ~150 meters. The upper and intermediate sites are in groundwater recharge areas on Podzols and Regosols, respectively. The lowermost site is also located on a Regosol in a groundwater discharge area with considerably more organic matter in the upper mineral horizons (See sup. methods and Table 1 for more detailed description).

2.2 Base cation fluxes and forest mass-balance

For each plot and harvest scenario the mass balance of each base cation, Ca, K, Mg, and Na, was calculated as:

$$BC_{bal} = BC_{dep} + BC_{weath} - BC_{leach} - BC_{uptake}$$

where BC_{dep} represented inputs via atmospheric deposition (wet and dry), BC_{weath} represented inputs to the soil via mineral weathering, BC_{leach} represented losses via leaching below the B horizon, and BC_{uptake} represented uptake of base cations into vegetation and subsequent removal at harvest, all terms were calculated per m² per year. Total deposition (wet+dry) of base cations and mineral weathering rates were taken from McGivney et al. (2019). Base cation uptake into tree biomass and removal via either stem-only (stems + bark) or whole-tree (roots+stump+stem+bark+branches-logging losses) harvest were taken from Zetterberg *et al.* (2014), McGivney *et al.* (2019) and Nilsson et al. (2018). Leaching estimates were based on soil water sampled with suction lysimeters (P80 ceramic cups) in the B horizon and compared to catchment runoff (Löfgren et al. 2011). Mineral weathering inputs were taken from modelled values from McGivney *et al.* (2019). Deposition, weathering, and biomass uptake fluxes were available for the entire catchment including the three soil sampling sites located along a hydrological gradient (recharge, intermediate and discharge areas), while leaching losses were calculated for each of these three hydrological locations (For a more detailed description on how each flux was calculated see sup. methods).

2.3 Soil base cation pools

As part of the EU FP7 funded SoilTrEC project (Banwart et al. 2011) a series of non-sequential chemical extraction were performed on 9 composite mineral soil samples, representing the E, B, and C horizons at the three soil sampling sites.

5 Extractions were performed with distilled water, 0.1 M BaCl₂, 0.01 M ammonium lactate, 0.2 M HCl, 0.5 M HCl, and Aqua Regia (3HCl:HNO₃). These extractions were filtered and measured for elemental contents of base cations Ca, Mg, K, Na as well as P, Fe and Mn. Soil pH, carbon and nitrogen concentrations as well as soil texture and moisture content were also measured for each sample (see Table S1 and sup. methods for more detailed description). The O horizon was not included in the SoilTrEc project, but the organic horizon of the same hillslope was in 2006 sampled within the EU Life+ project BioSoil (De Vos and Cools, 2011) and extracted with 0.1 M BaCl₂, and Aqua Regia. The SoilTrEC and BioSoil

Manuscript under review for journal SOIL

Discussion started: 25 April 2019 © Author(s) 2019. CC BY 4.0 License.





soil sampling pits are not identical, but forest age, structure and management history, hydrologic gradient, soil types, humus layer thickness and bulk density are identical. Hence, we have used the BioSoil extraction data for estimating these two base cations pools in the organic horizon.

For the soils, elements, and harvest scenarios that have a net elemental loss over time, we examined the potential for different soil base cation pools to sustain those losses. We assumed that ecosystem fluxes (deposition, weathering, leaching, biomass uptake) would remain constant, and calculated the number of 65-year harvest rotations that each extractant-defined base cation pool could offset net ecosystem losses for each harvest scenario—element-soil combination under which a net ecosystem loss was predicted.

3 Results and Discussion

10 3.1 Soil base cation pools

In the mineral soil, concentrations of Ca and Mg in H₂O extractions were generally far less (< 1/10) then those in the BaCl₂ extractions, while H₂O extractions of K were only slightly less, and H₂O extractions of Na were slightly greater than BaCl₂ extractions (Fig. 1). Ammonium lactate extractions of all base cations were similar to BaCl₂ extractions; BaCl₂ extracted nearly the same or slightly more of the bivalent Ca and Mg, while ammonium lactate tended to extract more 15 monovalent K and Na (100% - 150%). BaCl₂ exchangeable pools of Ca, K, Mg, and Na were particularly high in the E horizon of the downslope Regosol in the groundwater discharge area with significantly higher SOC content. Within each soil, BaCl₂ exchangeable cations tended to decrease with increasing depth. The extracted amounts of Ca, K, and Mg in the 0.2M HCl extraction were considerably (5-100 fold) greater than the amounts obtained from BaCl₂ extraction. As compared to the 0.2 M HCl extraction, 0.5 M HCl extraction yielded approximately 2-fold greater release of Ca, but only about 1.3-fold greater release of K, Mg, and Na. HCl extraction yields of Ca and Mg increased significantly with depth, while HCl extractions of K did not display a depth trend, and on the upslope and midslope soils E horizon yields of K were higher than from the B horizons. HCl extraction yields of Na exhibited a slight decreasing trend with soil depth. Compared with the 0.5 M HCl extraction yields, Aqua Regia extracts of Mg and K were approximately 2-fold greater and Aqua Regia extracts of Ca approximately 6-fold greater, while Aqua Regia extraction yields of Na were slightly lower (3%) than from 25 0.5 M HCl. Aqua Regia extractions of all base cations increased with depth; this depth trend was strongest for Ca and Mg, weaker for K, and almost absent for Na.

Humus layer 0.1 M BaCl₂ extractable pools of Ca, K, Mg, and Na were 88, 100, 86, and 99%, respectively, as large as Aqua Regia extracted pools, indicating that nearly all of the humus-associated base cation pools are exchangeable. Humus layer 0.1 M BaCl₂ extractable pools of Ca, K, Mg, and Na were 2, 5, 4, and 0.6 times as large as the total mineral soil 0.1 M BaCl₂ extractable pools, indicating a predominant role of the humus layer as a reservoir of salt-extractable base cations. Considering only the mineral soil sampled in this study, the BaCl₂ extractable pools of Ca. K, Mg, and Na were 12, 5, 1, and 6%, respectively, of the size of the 0.2 M HCl pools. If we include the humus layer base cation pools then the BaCl₂ extractable pools of Ca. K, Mg, and Na increase to 20, 24, 3, and 9%, respectively, of the size of the 0.2 M HCl extractable pools. Hence, 3-24% of the base cations are found in the salt extractable BaCl₂ pool, while the remaining 76-35 97% is found in the 0.2 M HCl pool.

3.2 Ecosystem base cation mass-balance budgets

Inputs of Ca, K, and Na via weathering were 1.8-, 1.5-, and 1.3-fold greater, respectively, than inputs via atmospheric deposition, while deposition inputs of Mg were 2-fold greater than weathering inputs. Leaching losses of Ca and Mg were highest in the downslope Regosol from the groundwater discharge area, and leaching losses were less than the combined inputs of weathering and deposition for Ca, K, and Na, but not for Mg (Table 2). Whole-tree harvesting resulted in

Discussion started: 25 April 2019

© Author(s) 2019. CC BY 4.0 License.



30



considerably greater elemental losses than stem-only harvest (2.3 – 2.6 fold greater). Whole-tree harvesting resulted in net loss of Ca, K, and Mg on all three plots, while stem-only harvesting resulted in net losses of only Mg on all three plots and net losses of Ca on the downslope Regosol (Table 2).

3.3 Base cation depletion over time

Based solely on the mineral soils, the exchangeable (BaCl₂-extractable) pools of Mg were not sufficient to sustain a single 65-year rotation of stem-only or whole-tree harvest (Mgexch was sufficient to support 1.3 rotations on the downslope soil; Table 3). Exchangeable Ca pools were sufficient to sustain 0.2, 0.8, and 1.5 rotations, and K pools were sufficient to sustain 0.6, 2.0, and 5.3 rotations, of whole-tree removal on the upslope, midslope, and downslope soils, respectively (Table 3). If the humus layer BaCl₂-extractable base cation pools are also considered, the number of rotations of stem-only 10 harvest which could be sustained by the BaCl₂-extractable Mg pool increases to 2.5 – 3.1 depending on hillslope location. For the whole-tree harvest scenario, this range increases to 1.1 - 2 rotations for the BaCl₂-extractable Ca and Mg pools, while the number of rotations which could be sustained by the BaCl₂-extractable K pool increases along the hillslope gradient to 2.3, 15.5, and 31.4 65-year rotations, with the highest value downslope. Were it available for plant uptake, the 0.2 M HCl extractable base cation pools would be able to sustain considerably more rotations of net ecosystem losses 15 predicted under whole-tree harvesting than the BaCl₂-extractable pools. The mineral soil 0.2 M HCl-extractable pools of Mg were sufficient to sustain at least 37, and the 0.2 M HCl-extractable pools of Ca at least 7, rotations of whole-tree removal. The 0.2 M HCl-extractable pools of K pools were sufficient to sustain 8, 65, and 85 rotations of whole-tree removal on the upslope, midslope, and downslope soils, respectively (Table 3). The number of rotations that could be sustained by the 0.5 M HCl extractable base cation pools was 15 - 90% greater than by the 0.2 M HCl-extractable pools, while the total amounts of base cations, determined by the Aqua Regia extraction, could sustain at least 57 whole-tree harvesting rotations (Table 3).

3.4 Potential sources of acid-extractable base cations in the mineral soil

Due to lack of data from the organic horizon, this chapter is primarily focused on the results from the mineral soils. Given the large size and potential to buffer against leaching and many forest harvest rotations of net base cation loss, 25 understanding the chemical nature and availability of the HCl-extractable pool is important to forming management recommendations. Extractions with strong acids at moderate (0.05 M - 1 M) concentrations, as was performed in this study, have been used to selectively extract calcium oxalate (Dauer and Perakis, 2014; Cromack et al, 1979), apatite (Blum et al., 2002; Nezat et al., 2007), nonexchangeable clay interlayer K (Simonsson et al., 2016; Li et al., 2015), and Fe- and Mn-oxides (Krasnodebska-Ostrega et al., 2001) from soils.

Despite the prevalence of their use, the use of HCl and HNO3 at room temperature or above, from 0.01 M to 2 M strength, as extractants, are not specific to particular chemical compounds or soil minerals, as all primary and likely all secondary minerals and organocomplexes of Ca, K, Mg, and Na are susceptible to proton-promoted dissolution (Skyllberg et al., 2001), albeit to varying degrees. Because these acid extractions solubilize a range of compounds from mineral soils, elucidating the predominant physicochemical origin of the base cations in the very large HCl-extractable portion is 35 challenging. It would aid our understanding of the potential availability and flux rates of base cations to know, for example, whether the HCl-extractable pool is comprised of incompletely weathered minerals, either as weathering rinds remaining after non-stoichiometric dissolution or secondary mineral coatings that form during weathering, or if it is comprised of secondary compounds that formed after base cations have entered the soil solution via weathering reactions (and may thus also be fed by plant derived base cations). By examining the base cation ratios and amounts in different

Manuscript under review for journal SOIL Discussion started: 25 April 2019

© Author(s) 2019. CC BY 4.0 License.





extractions we may be able to draw some conclusions about the origins and from which pools the sizable HCl-extractions of base cations derive from.

3.4.1 Microbial biomass

Microbial biomass has been suggested to be an important reservoir of N and P, and potentially of base cations.

We estimated the potential size of the mineral soil microbial biomass base cation pools as a function of soil carbon and microbial biomass carbon to nutrient ratios (for more detail see supp. methods). Microbial biomass was estimated to constitute a small but potentially significant fraction of Ca, Mg and K pools, particularly K. Excluding the humus layer, which is dominated (88-100%) by the BaCl₂ extractable base cation pools, the potential microbial biomass pool of Ca was 5-36% as large as the BaCl₂-extractable pool, and the potential microbial biomass pool of K was considerably larger than the BaCl₂ extractable K pool (by a factor of 1.2 - 4.2) for the 2 lower Regosol soils, and 26-90% of the BaCl₂ extractable K pool at the upper Podzol site. If we assume that microbial biomass contents were extracted in the 0.2 M HCl and stronger acid extractions, microbial biomass constituted on average 2% and 16% of 0.2 M HCl extractable Ca and K pools, respectively. In the downslope Regosol, which lies in a groundwater discharge area and had much higher SOC contents, microbial biomass may have contributed 4% and 26% of 0.2 M HCl extractable Ca and K pools, respectively (Fig. 2; Table 4).

3.4.2 Differences between acid-extracted base cation pools

If we assume that both the 0.2 M and 0.5 M HCl extractions extract all, or nearly all, of the BaCl₂-extractable and microbial biomass fractions in mineral soil, and assume that the Aqua Regia extraction will also extract all the base cations that the 0.5 M HCl extraction would, then we can examine the differences between these extractions as being more diagnostic of the mode of chemical attack of the more aggressive (in terms of greater extraction yield) extractant. We will use the term "only" to designate base cation pool estimates that are derived from subtracting extracted amounts from one extractant pool from another. Thus, the 0.2 M HCl-only pool is what remains of the 0.2 M HCl extractable base cation pools after both the estimated microbial biomass and BaCl₂-extractable base cation pools were subtracted; 0.5 M HCl-only is the difference between the 0.5 M HCl- and 0.2 M HCl-extractable pools; Aqua Regia-only is the difference between the Aqua Regia and 0.5 M HCl extractable pools. We can further examine the molar ratios of base cations in these pools and compare both BC pool sizes and elemental stoichiometry as well as examine potential relationships between these and clay and organic matter contents (Table 1).

The pool of Aqua Regia-only Ca is far larger (4-5-fold) than either HCl-only extractable Ca pool (Table 4; Fig. 2). This stands in contrast to K, Mg, and Na, for which the 0.2 M HCl-only pools are nearly as large, or larger than the Aqua Regia-only fraction. Calcium also stands out in that the 0.5 M HCl-only and 0.2 M HCl-only digestible fractions were similar in size while, in contrast, for K, Mg, and Na the stronger acid yielded relatively less additional cations (less than half as much as the 0.2 M HCl-only). Calcium is the dominant cation (comprising 50% or more of total base cations, on a molar basis) in both the exchangeable and Aqua Regia base cation pools, but in the HCl extractable pools it comprised a smaller portion (Table 4). In contrast we see for Mg that the two HCl-only pools combined are larger than Aqua Regia only pools of Mg, and we also see that the mole fraction of base cations is heavily enriched for Mg in the HCl extractable fraction. HCl-extractable Mg also displays a strong depth trend in each of the 3 soils, being 5-70 times as abundant in the C horizon HCl-only extracts as compared to E-horizon extracts. While the amounts of both Mg and Ca increase with depth in the HCl-extractions, HCl-extractable K does not display the same behaviour; in the upslope and midslope soils its abundance is relatively stable with depth, and the relative abundance of K ([K]/[BCtot]) is notably higher in the uppermost

40 E horizon.

Discussion started: 25 April 2019

© Author(s) 2019. CC BY 4.0 License.





3.4.3 Base cations bound to soil organic matter

Base cations may be bound to organic compounds in the soil and organically-bound base cations may represent a significant pool of exchangeable cations (Duchesne and Houle, 2008; Richardson et al., 2017). The humus layer 0.1 M BaCl₂ extractable pools of Ca, K, Mg, and Na were 88, 100, 86, and 99%, respectively, as large as the humus-layer Aqua Regia extracted pools. Focussing on the divalent ions calcium and magnesium, these results as well as earlier studies (Bailey et al., 2003; Dauer and Perakis, 2013) show that a significant fraction of the organically bound cations may not be extractable with concentrated salts. Calcium e.g. may form strong complexes with organic acids (Tipping 2002), such as calcium oxalate. Calcium oxalate has been suggested to accumulate in soils over time, potentially in large amounts (Cromack et al., 1979; Dauer and Perakis, 2013). If organically-bound calcium were a significant portion of the HClextractable pools, we might expect to see a decrease with depth as Ca-oxalate is most associated with exudation and incomplete decomposition of organic matter near the soil surface, in addition we might expect to see a relative increase in the Ca:BCtot elemental ratios, especially near the soil surface. Instead we observed that Ca:BCtot are relatively depleted in the HCl-extractable fractions compared to both the exchangeable and aqua-regia extractable fractions; in addition, we see no change or a slight increase in the Ca:BCtot ratios with depth in the HCl-extractable pools. Moreover, we would expect 15 organically-bound Ca to be entirely dissolved by the 0.2 M HCl extraction, and thus, if it dominated the HCl-only pools, we would expect considerably less Ca in the 0.5 M HCl-only pool, which we do not find. Finally, if a significant pool of the acid-extractable base cations were locked in organic matter, we would expect a correlation between soil carbon and the acid-extractable BC pools, but we do not. We do see a fairly strong correlation between organic carbon and BaCl₂extractable Ca, Mg, and Na pools (%C vs Ca, $r^2 = 0.56$; vs K, $r^2 = 0.00$; vs Mg, $r^2 = 0.61$; vs K, $r^2 = 0.71$; data not shown), but not between organic C and acid-extractable BC pools. Taken together these observations suggest that organicallybound Ca (including Ca-oxalate) is unlikely to be a major component of the HCl-extractable Ca pools. Indeed, Dauer and Perakis (2014) observed that while production rates of Ca-oxalate may be high, Ca-oxalate is also highly susceptible to microbial degradations, such that acid extractable Ca-oxalate pools comprised less than 3% of exchangeable Ca pools.

Soil organic matter (SOM) may also form protective coatings on soil minerals reducing their solubility (Drever and Stillings, 1997). It is possible that a significant portion of mineral surfaces were shielded with SOM, and the HCl extractions may have removed these protective layers. This could potentially explain why, particularly for K and Mg, we see considerably greater BC yields in the 0.2 M HCl-only fraction than we see in the 0.5 M HCl only fraction, because 0.2 M HCl is sufficient to remove these protective coatings and the resultant burst of mineral surface dissolution is not a function of acid strength, but a function of the removal of these coatings. To examine the potential for OM coatings on minerals to shield them from weathering, but be readily removed by 0.2 M HCl, chemical treatments utilizing hydrogen peroxide or surfactants (Chao, 1984) could be used to remove or reduce such coatings without the use of a strong acid.

3.4.4 Clay interlayer potassium

Non-structural K, strongly bound in clay interlayers has been observed to be present in large quantities in a variety of soils (Moritsuka et al., 2003; Li et al, 2015). Clay interlayer K is typically extracted with dilute or concentrated HNO₃ or HCl, or specific cation-exchange reactants, such as sodium tetraphenylboron (NaTPB). HCl and HNO₃ have been shown to release significant portions of this pool, but also to cause significant, though limited, weathering of clays; NaTPB, in contrast has been shown to release far more interlayer K, and not exhibit any observable weathering (Li et al., 2015; Moritsuka et al., 2003). If clay interlayer exchangeable/occluded K were a major storage pool then we might expect the size of the acid-extractable K pool to correlate with clay content, which we do not see. Instead, there is a weak negative correlation between both the 0.2 M and 0.5 M HCl-extractable K and clay content (as measured by particle size, Table 1). However clay content, as measured by particle size may not accurately reflect the amount of secondary clay minerals, or,

Discussion started: 25 April 2019 © Author(s) 2019. CC BY 4.0 License.





in particular, the amount of minerals which are likely reservoirs of interlayer K (Simard et al., 1989). Indeed, Mengel and Rahmatullah (1994) observed that the clay interlayer K pool was both large and increasingly important for plant uptake in coarser soil mixtures as clay content decreased, due to the relative reduction in exchangeable K, and Simonsson et al. (2016) showed that clay interlayer K may constitute a very large pool of K (> 20 X exchangeable K) even when clay contents were quite low (3-5%). We observed that HCl-extractable K in the E horizon was larger than that of the B horizon and similar in size to the C horizon in 2 of the 3 soils (upslope and midslope). This lack of a clear depth trend, which both Mg and Ca have, in conjunction with the abovementioned high proportion of the total base cation pool which is K in the E horizon, may indicate an accumulation of non-structural clay interlayer K in the upper horizons of the upslope and midslope soils. Use of NaTPB, instead of HCl, or use of repeated sequential extractions of cold 0.01 M HCl (Moritsuka et al., 2003) may avoid the non-specific dissolution activity of stronger acids and be more diagnostic for extraction of K bound in clay interlayers.

3.4.5 Fe- and Mn-oxides

HCl is commonly used, both as a single extractant and in sequential extractions to dissolve Fe and Mn oxides in soils (Chao and Sanzolone, 1992; Krasnodębska-Ostręga et al., 2001). Soil Fe and Mn oxides can be important reservoirs for base cations not extractable with typical salt exchange assays (Krasnodębska-Ostręga et al., 2001). Indeed we extracted large amounts of Fe in the 0.2 M HCl- only pool (> 50% total Fe, 0.01 – 0.1 % total soil dry mass), though relatively little Mn (~ 1/100th as much as Fe by mass; data not shown). There was no significant correlation between Fe extracted in any of the acid fractions and the contents of any base cations in those fractions. In addition, the HCl-only pools had the lowest BCtot-Fe ratios amongst all extraction pools (Table 4). Our data indicate that despite being both readily extractable and present in the soils in very high amounts, binding to Fe-oxides fractions appears unlikely to account for the majority of the acid-extractable base cation pools.

While more aggressive digestions (Aqua Regia, HF, LiBO₂-fusion) are typically used to estimate elemental contents of

3.4.6 Primary minerals

primary minerals in soils, the large pools of BC observed in the HCl digestions may have largely arisen from the HClinduced dissolution of primary minerals. The Ca, K, and Mg contents of the 0.2 M HCl-only pools correspond to 357, 174, and 6832 years of mineral weathering, given the weathering rates used in this study from McGivney et al. (2019). If this dissolution was congruent and in proportion to the soil mineral contents we might expect similar elemental ratios in the HCl-only extractable pools as we observe in the Aqua Regia pool. We see instead that Ca:BCtot are relatively lower, and K:BCtot and Mg:BCtot are relatively higher in the HCl extractable fraction as compared to the Aqua Regia digestion. 30 However, incomplete mineral dissolution with HCl and HNO₃ at concentrations of 1 M or less acids is known to yield incongruent dissolution, preferentially releasing base cations from primary minerals (Snäll and Liljefors, 2000, Chao, 1984; Moritsuka et al., 2003) and sediments (Agemian and Chau, 1976; Sutherland, 2002) and the distribution of minerals in different soil particle size classes is understood not to be representative of bulk minerology (Simard et al., 1989). The size, depth distribution and relatively higher molar ratio of Mg in the HCl-only pool support the possibility of easily 35 weatherable Mg-containing minerals as a likely source. Modelled minerology from total soil elemental contents in the Kindla soils indicate the presence of apatite (0.1-0.2%), chlorite (0.2-0.8%) and hornblende (0.3-1.8%) in the E and B horizons (McGivney et al. 2019) and regional databases indicate the presence of these minerals as well as biotite in soils with similar geologic origin (Stendahl et al., 2002). In mineral and soil dissolution studies chlorite, hornblende, and biotite have been shown to yield high quantities of Mg in extractions with 1M HCl (Snäll and Liljefors, 2000), although Mg extraction efficiency from hornblende were considerably lower and more particle size dependant. For Ca, apatite stands out as a likely mineral source of the HCl-extractable Ca, but were apatite the dominant source of Ca, we might expect a

Manuscript under review for journal SOIL Discussion started: 25 April 2019

© Author(s) 2019. CC BY 4.0 License.





different relative distribution between the different extractions. As apatite is highly susceptible to proton-promoted dissolution, more so than the aforementioned potential Mg source pools (Nezat et al., 2007), we would expect relatively larger portions of total Ca to have been extracted in the 0.2 M HCl-only vs 0.5 M HCl-only and in the HCl-only vs the Aqua Regia pools than we see. These finding indicate that either significant portions of the Ca are coming from more recalcitrant minerals than apatite, or that there is significant mineral shielding of apatite, and stronger acids than 0.2 M HCl are needed to scavenge these apatite inclusions. Nezat et al. (2007) observed that the 70% of apatite mineral originally present in the soil was weathered completely in the upper soil layers and the remaining 30% was shielded by inclusion in granitoid minerals and thus inaccessible to acid digestion with 2 M HNO₃ (though accessible to acid digestion with HF). Were apatite to be a primary source of Ca in the 0.2 M and 0.5 M HCl-only extractions we might expect Ca:P molar rations close to 10:6 as is the case for apatite. Using this ratio, assuming congruent dissolution, and assuming all of the P contents in the 0.5 M HCl-only extraction could be attributable to apatite, 20-27% of the C-horizon Ca content in 0.5 M HCl-only extractions could be attributable to apatite.

3.4.7 Physicochemical orgin of HCl-extractable base cation pools

Our data indicate that the large pools of 0.2 M HCl-extractable base cation pools may be comprised of a combination of microbial biomass, the dissolution of fine grain, potentially OM-shielded, easily weatherable minerals (such as biotite, apatite, chlorite, and hornblende), as well as by the presence of significant stores of non-structural clay interlayer bound K. Determining the physicochemical nature of these base cation pools is central to incorporating them into mass-balance and geochemical models widely used today to inform management and policy. If these base cation pools derive from primary mineral weathering then weathering models may already account for these pools or may need to be adjusted to account for these large and potentially labile pools; if they are a result of organic complexation or secondary minerals, then understanding what controls their formation and availability depends on a better understanding of their chemical nature. Combining sequential extraction approaches with X-ray diffraction methods on small soil samples of different particle size classes may help elucidate the potential importance of primary minerals to the HCl-extractable pools, while other spectroscopic methods (e.g. micro, nanoSIMS, STXM, etc.) may be employed to determine the role of organic or secondary mineral coatings or identify secondary mineral or non-crystalline base cation pools.

4 Importance of non-exchangeable or acid-extractable base cation pools to nutrient balance concerns in forests

Among the many studies which have predicted net ecosystem losses of base cations with biomass (stem-only or whole-tree) extractions, exchangeable base cation pools, when measured, are commonly not sufficient to sustain more than a single harvest rotation, assuming productivity, growth, and base cation uptake are not reduced by reductions in base cation availability (Akselsson et al., 2007a; Akselsson et al., 2007b; Duchesne and Houle, 2008; Knust et al., 2016). We are not aware of any other studies of ecosystem mass-balance of base cations that have attempted to explore the sizes of non-exchangeable nutrient pools in relation to net ecosystem losses over time. Those that have compared HCl- or HNO₃-extractable base cation contents in similar soils have commonly found acid-extractable pools to be many fold larger than salt-extractable exchangeable pools (Olofsson et al., 2016; Nezat et al., 2007; Simard et al., 1989; Moritsuka et al., 2002; Lucash et al., 2012).

The relevance of the size of these large pools of acid-extractable base cations to forest nutrient relations is a function of their flux rates or bioavailability. If the base cations released from 0.2 M HCl-only pools are highly stable over centuries and not available to refill depleted exchange sites from which plant uptake may occur then they are of little relevance to policy decisions on sustainable harvest levels. If, on the other hand, they are in equilibrium with the exchangeable pools and available for plant uptake in significant amounts on decadal or century time scales then these pools

SOIL Discuss., https://doi.org/10.5194/soil-2019-5 Manuscript under review for journal SOIL Discussion started: 25 April 2019

© Author(s) 2019. CC BY 4.0 License.





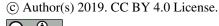
and their size relative to the exchangeable pool are of immediate relevance to forest management recommendations in light of the immediate need to reduce fossil fuel emissions.

A number of studies have examined the bioavailability and flux into exchangeable pools of acid-extractable nonexchangeable pools of base cations across a variety of soils. Callesen et al. (2004) examined 19 Danish forest soils comparing exchangeable base cation amounts to base cations pools which were extractable with 0.01 M HNO3, and conducted repeated sequential HNO₃ extractions over periods of hours to days. They observed that base cation pools extracted with 0.01 M HNO₃ in 2 hours were similar in magnitude to BaCl₂ exchangeable pools, but that in repeated extractions with HNO₃, similar amounts of base cations continued to be extractable, while the size of BaCl₂ exchangeable pools decreased markedly after the first extraction. Morisuka et al. (2002) observed discreet patterns of bioavailability of the dilute 0.01 M HCl-extractable potassium pool from the exchangeable pool; during the course of a 17-day growth experiment with Zea mays, both soil pools contributed to plant K, but the HCl-extractable pool exhibited much shorter depletion zones around mays roots than the exchangeable pool, suggesting a more-active role by plants in uptake from the acid-extractable pool. Ortas et al. (1999) grew Italian grass in pots for 6 months and measured the exchangeable and acidextractable K and Mg contents of the soil before and after; they observed that, on average, ~45% and ~20% of plant K and 15 Mg contents, respectively, were derived from the acid-extractable, non-exchangeable soil pools. Mengle and Rahmatullah (1994) grew a number of crops in soils of varying exchangeable K availability, and observed that on the soils poorest in exchangeable K, the majority of plant K derived from acid-extractable nonexchangeable pools. Taken together these and other findings clearly indicate that base cation pools that are extractable with moderately concentrated strong acids, and not extractable with salt solutions used to assay the exchangeable base cation pools, may be readily available for plant uptake and in some equilibrium with exchangeable pools. However, more research is needed to determine what controls the availability of acid-extractable non-exchangeable pools and the rate of flux into exchangeable pools.

Simonsson et al., (2016) used K/Rb ratios in different soil extracts to examine the flux rates between HClextractable putatively clay-interlayer K and exchangeable K, and concluded that there was active and continuous exchange between the exchangeable and the "nonexchangeable" HCl-extractable K pools during a single forest rotation. A number of studies have used stable or radio-isotope tracers in plant-soil systems to examine the relative contributions of different soil pools to plant uptake. Blum et al. (2002) used Ca/Sr and ⁸⁷Sr/⁸⁶Sr isotope ratios to conclude that apatite minerals were a particularly important source of Ca to ectomycorrhizal trees colonized by ectomycorrhizal fungi. Isotopic dilution experiments provide a promising tool to quantify source and sink reservoirs in the soil and estimate the rates of elemental flux between different soil pools. Newbould and Russell (1963) observed that ⁴⁵Ca added to pots equilibrated rapidly with the exchangeable Ca in the soil, but when they grew ryegrass in those pots, plants accessed additional Ca from a pool that was not exchangeable. The isotopic dilution of 44Ca and 26Mg tracers added to a Ca- and Mg-poor beech forest in central France showed that there may be important Ca sources in the soil that are not accounted for by conventional mass-balance approaches (Van der Heijden et al. 2014). Isotopic dilution experiments carried out in the lab on unlabelled soil from the same beech forest showed that the oxalic-acid extractable and the HNO3-extractable pools contributed directly to the labile pools of Mg, Ca and K. They concluded that these acid-extractable, non-exchangeable pools of Mg, Ca and K are likely to be significant to nutrient cycling on the scale of years to decades. Though isotopic approaches enable the study of elemental fluxes between extractable soil pools, but they are insufficient to better characterize the physicochemical nature of these pools. As discussed above, this challenging question requires the development and combination of new methods such as spectroscopic methods (e.g. micro, nanoSIMS, STXM, etc.) to better understand what organic, mineral and organomineral phases are targeted by the different extraction reactants in order to determine the chemical nature of these pools.

Manuscript under review for journal SOIL

Discussion started: 25 April 2019





5. Conclusions

Our mass-balance estimates indicate that stem-only harvesting would moderately deplete and whole-tree harvesting would markedly deplete exchangeable cation pools, such that current 0.1 M BaCl₂ exchangeable pools of base cations are insufficient to support more than a single forest rotation under whole-tree harvesting of the Kindla forest. A large fraction of these salt extractable base cation pools were found in the organic rich horizons, especially the humus layer. HCl-extractable base cation pools are much larger than the salt exchangeable pools, and if available for plant uptake and/or exchange with the exchangeable pool could sustain many rotations of stem-only or whole-tree harvesting. The large pools of 0.2 M HCl-extractable base cations we observed may be comprised of a combination of microbial biomass, fine-grained easily weatherable minerals that may be protected from weathering by organic matter or secondary mineral coatings, as well as by the presence of significant stores of non-structural clay interlayer bound K. We were, however, unable to apportion the HCl-extractable base cation pool between these potential pools or draw any conclusions about their flux rates or bioavailability. Specific extraction techniques, including H₂O₂ or other oxidative treatments that are specific to organic matter, sodium tetraphenylboron to extract clay-interlayer K without dissolving minerals, as well as more dilute (0.01 M) acid extractions, may help us to more diagnostically estimate the size of different base cation pools. Spectroscopic techniques may allow us to identify the chemical nature of these pools, while isotopic techniques may allow the quantification of base cation flux rates between exchangeable and acid-extractable pools.

Many soils appear to have very large, relative to exchangeable pools, base cation reserves in the mineral soil which are not extractable with conventional exchangeable cation assays, but which appear to be available for plant uptake and interact with the exchangeable pool on the scale of years to decades. These large pools should be addressed in ecosystem mass-balance research and accounted for and considered in nutrient management recommendations. To develop forest management policy based on these putatively available pools, a better understanding of their physicochemical nature, bioavailability and flux rates is needed.

25 Author contribution

NPR, KB, and SL conceived the idea for this manuscript. LL, SL, and EM contributed data. NPR analyzed the data and wrote manuscript. All authors contributed ideas, participated in dicussions about the manuscript and with writing and interpretation.

30 Competing interests

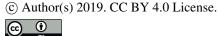
The authors are not aware of any competing issues with regards to this article and it's publication.

Acknowledgements

The authors would like to thank the funding agencies responsible for this work; The Swedish Research council for funding the research consortion: Quantifying weathering Rates for Sustainable Forestry; The European Commission and the International Cooperative Programme on Assessment and Monitoring of Air Pollution Effects on Forests (ICP Forests) for providing support for data collection and for the SoilTREC project.

Manuscript under review for journal SOIL

Discussion started: 25 April 2019



15

30



References

- Achat, D. L., Deleuze, C., Landmann, G., Pousse, N., Ranger, J., and Augusto, L.: Quantifying consequences of removing harvesting residues on forest soils and tree-growth a meta-analysis, For. Ecol. Manag., 348, 124–141, 2015.
- Agemian, H., and Chau A. S. Y.: Evaluation of Extraction Techniques for the Determination of Metals in Aquatic Sediments, The Analyst, 101, 761-767, 1976.
- Aherne, J., Posch, M., Forsius, M., Lehtonen, A., Härkönen, K., 2012. Impacts of forest biomass removal on soil nutrient status under climate change: a catchment-based modelling study for Finland. Biogeochemistry 107, 471-488. DOI: 10.1007/s10533-010-9569-4
 - Akselsson, C., Westling, O., Sverdrup, H., Holmqvist, J., Thelin, G., Uggla, E., and Malm, G.: Impact of harvest intensity on long-term base cation budgets in Swedish forest soils. Water, Air, and Soil Pollution Focus, 7, 201–210, doi:10.1007/s11267-006-9106-6, 2007a.
 - Akselsson, C., Westling, O., Sverdrup, H., and Gundersen, P.: Nutrient and carbon budgets in forest soils as decision support in sustainable forest management. For. Ecol. Manage. 238, 1–3, 167–174, doi:10.1016/j.foreco.2006.10.015, 2007b.
- 20 Akselsson, C., Belyazid, S., 2018. Critical biomass harvesting Applying a new concept for Swedish forest soils. Forest Ecology and Management 409, 67-73. https://doi.org/10.1016/j.foreco.2017.11.020
- Anderson, J. P. E., and Domsch, K.H.: Quantities of plant nutrients in the microbial biomass of selected soils, Soil Sci., 130, 211–216, doi:10.1097/00010694-198010000-00008, 1980.
 - Andrist-Rangel, Y., Simonsson, M., Öborn, I., and Hillier, S.: Acid-extractable potassium in agricultural soils: Source minerals assessed by differential and quantitative X-ray diffraction, Journal of Plant Nutrition and Soil Science, 176, 407-419, 2013.
- Bailey, S. W., Buso, D. C., and Likens, G. E.: Implications of sodium mass balance for interpreting the calcium cycle of a forested ecosystem, Ecology, 84, 471–484, 2003.
- Banwart, S., Bernasconi, S., Bloem, J., Blum, W., Brandao, M., Brantley, S., Chabaux, F., Duffy, C., Lundin, L., Kram, P.,
 Nikolaidis, N., Novak, M., Panagos, P., Ragnarsdottir, K.V., Reynolds, B., Rousseva, S., de Ruiter, P., van Gaans, P., van Riemsdijk, W., White, T. And Zhang, B. 2011. Soil processes and functions in critical zone observatories: Hypothesis and experimental design. Special section: Critical Zone Observatories. Vadose Zone Journal 10, 974-987.
- 40 Blum, J. D., Klaue, A., Nezat, C. A., Driscoll, C. T., Johnson, C. E., Siccama, T. G., Eagar, C., Fahey, T. J., and Likens, G. E.: Mycorrhizal weathering of apatite as an important calcium source in base-poor forest ecosystems, Nature, 417, 729–731, 2002.
- Brandtberg, P. O., and Olsson, B. A.: Changes in the effects of whole-tree harvesting on soil chemistry during 10 years of stand development, For. Ecol. Manag., 277, 150–162, 2012.
 - Callesen, I., and Raulund-Rasmussen, K.: Base cation, aluminum, and phosphorus release potential in Danish forest soil. J. Plant Nutr. Soil Sci., 167, 169–176, 2004.
- 50 Chao, T.T.: Use of partial dissolution techniquesin geochemical exploration. Journal of Geochemical Exploration, 20, 101—135, 1984.
 - Chao T.T., and Sanzolone R.F.: Decomposition techniques Journal of GeochemicalExploration, 44, 65-106, 1992.
- 55 Cools N, and de Vos B,: Sampling and Analysis of Soil. Manual Part X, 208 pp. In: Manual on methods and criteria for harmonized sampling, assessment, monitoring and analysis of the effects of air pollution on forests, UNECE, ICP Forests, Hamburg. ISBN: 978-3-926301-03-1., http://www.icp-forests.org/Manual.html, 2010.
- Cromack, K., Sollins, P., Graustein, W.C., Speidel, K., Todd, A.W., Spycher, G., Li, C.Y., and Todd, R.L.: Calcium oxalate accumulation and soil weathering in mats of the hypogeous fungus Hysterangium crassum. Soil Biol. Biochem. 11, 463–468, 1979.

Manuscript under review for journal SOIL

Discussion started: 25 April 2019

© Author(s) 2019. CC BY 4.0 License.

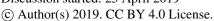




- Diaz-Raviña, M., Carballas, T., and Acea, M. J.: Microbial biomass and metabolic activity in four acid soils, Soil Bio. Biochem., 20, 6, 817-823, 1987.
- Diaz-Raviña, M., Acea, M. J., and Carballas, T.: Microbial biomass and its contribution to nutrient concentrations in forest soils, Soil Bio. Biochem., 25, 1, 25-33, 1993.
 - Dauer, J. M., Perakis, S. S.: Contribution of Calcium Oxalate to Soil-Exchangeable Calcium, Soil Science, 178, 671-678, doi:10.1097/SS.0000000000000029, 2013.
- 10 Dauer, J. M., and Perakis, S. S.: Calcium oxalate contribution to calcium cycling in forests of contrasting nutrient status, Forest Ecology and Management, 334, 64–73, 2014.
 - Drever, J. I., and Stillings, L. L.: The role of organic acids in mineral weathering. Colloids Surf A Physicochem. Eng. Asp., 120, 167–181, 1997.
 - Duchesne, L., and Houle, D.: Impact of Nutrient Removal through Harvesting on the Sustainability of the Boreal Forest, Ecological Applications, 18, 1642-1651, 2008.
- Duval, B. D., Blankinship Djikstra, P., and Hungate, B. A.: CO2 effects on plant nutrient concentration depend on plant functional group and available nitrogen: A meta-analysis, Plant Ecology, 213, 505–521, 2012.
 - Egnér, H., Riehm, H., and Domingo, W. R.: Untersuchungen über die chemische Bodenanalyse als Grundlage für die Beurteilung des Nährstoffzustandes der Böden. II. Chemische Extraktionsmethoden zur Phosphor-und Kaliumbestimmung, Kungl. Lantbrukshögskolans Annaler 26, 199–215, in German, 1960.
- 25
 Falk Øgaard, A., and Krogstad, T.: Release of interlayer potassium in Norwegian grassland soils, Journal of Plant Nutrition and Soil Science 168, 80-88, 2005.
- Feller M. C.: Forest harvesting and streamwater inorganic chemistry in Western North America: A review, Journal of the American Water Resources Association, 41, 785-811, 2005.
 - Finlay, R. D., Mahmood, S., Rosenstock, N., Bolou-Bi, E. B., Köhler, S. J., Fahad, Z., Rosling, A., Wallander, H., Belyazid, S., Bishop, K., and Lian, B.: Biological weathering and its consequences at different spatial levels from nanoscale to global scale, Biogeosciences Discuss., https://doi.org/10.5194/bg-2019-41, in review, 2019.
- Grove J. H., Sumner M. E., and Syers J. K.: Effect of Lime on Exchangeable Magnesium in Variable Surface Charge Soils, Soil Science society of America Journal, 45, 497-500, 1981.
- Gustafsson, J. P., Belyazid, S., McGivney, E., and Löfgren, S.: Aluminium and base cation chemistry in dynamic acidification models need for a reappraisal?, SOIL, 4, 237–250, https://doi.org/10.5194/soil-4-237-2018, 2018.
 - Hall, S.J., and Huang, W.: Iron reduction: a mechanism for dynamic cycling of occluded cations in tropical forest soils? Biogeochemistry, 136, 91-102, 2017.
- 45 Hamburg, S. P., Yanai, R. D., Arthur, M. A., Blum, J. D., and Siccama, T. G.: Biotic control of calcium cycling in northern hardwood forests: acid rain and aging forests, Ecosystems, 6, 399–406, 2003.
- Iwald, J., Löfgren, S., Stendahl, J., and Karltun, E.: Acidifying effect of removal of tree stumps and logging residues as compared to atmospheric deposition, Forest Ecology and Management, 290, 49–58, 2013.
 - Kazagic, A., Music, M., Smajevic, I., Ademovic, A., and Redzic, E.: Possibilities and sustainability of "biomass for power" solutions in the case of a coal-based power utility. Clean Technologies and Environmental Policy, 18, 1675-1683, 2016.
- Kinniburgh, D. G., Jackson, M. L., and Syers, J. K.: Adsorption of Alkaline Earth, Transition, and Heavy Metal Cations by Hydrous Oxide Gels of Iron and Aluminum, Soil Science society of America Journal, 40, 796-799, 1976.
- Knust, C., Schua, K., and Feger, K. H.: Estimation of Nutrient Exports Resulting from Thinning and Intensive Biomass Extraction in Medium-Aged Spruce and Pine Stands in Saxony, Northeast Germany, Forests, 7, 302; doi:10.3390/f7120302, 2016.

Manuscript under review for journal SOIL

Discussion started: 25 April 2019



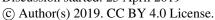




- Krasnodębska-Ostręga, B, Emons, H., and Golimowski, J.: Selective leaching of elements associated with Mn Fe oxides in forest soil, and comparison of two sequential extraction methods. Fresenius J. Anal. Chem., 371, 385-390, DOI 10.1007/s002160100982, 2001.
- Kreutzweiser, D. P., Hazlett, P. W., Gunn, J. M.: Logging impacts on the biogeochemistry of boreal forest soils and nutrient export to aquatic systems: A review, Environmental Reviews ,16, 157-179, 2008.
 - Lauri, P., Havlík, P., Kindermann, G., Forsell, N., Böttcher, H., and Obersteiner, M.: Woody biomass energy potential in 2050, Energy Policy 66, 19-31, https://doi.org/10.1016/j.enpol.2013.11.033, 2014.
- 10 Li T, Wang H, Zhou Z, Chen X, and Zhou J.: A nano-scale study of the mechanisms of non-exchangeable potassium release from micas, Appl. Clay Sci., 118, 131-137, 2015.
- Löfgren, S., Aastrup, M., Bringmark, L., Hultberg, H., Lewin-Pihlblad, L., Lundin, L., Karlsson, G., and Thunholm, B.: 15 Recovery of Soil Water, Groundwater, and Streamwater From Acidification at the Swedish Integrated Monitoring Catchments, AMBIO: A Journal of the Human Environment 40, 836-856, 2011.
- Löfgren, S., Ågren, A., Gustafsson, J. P., Olsson, B. A., and Zetterberg, T.: Impact of whole-tree harvest on soil and stream water acidity in southern Sweden based on HD-MINTEQ simulations and pH-sensitivity, Forest Ecology And
- 20 Management, 383, 49-60, 2017.
 - Lorenz, N., Verdell, K., Ramsier, C., and Dick, R. P.: A Rapid Assay to Estimate Soil Microbial Biomass Potassium in Agricultural Soils, Soil Science society of America Journal, 74, 512-516, 2010.
- 25 Lucas, R. W., Holmström, H., and Lämås, T.: Intensive forest harvesting and pools of base cations in forest ecosystems: A modeling study using the Heureka decision support system, Forest Ecology and Management, 325, 26-36, 2014.
 - Lucash, M. S., Yanai, R. D., Blum, J. D., and Park, B. B.: Foliar Nutrient Concentrations Related to Soil Sources across a Range of Sites in the Northeastern United States, Soil Sci. Soc. Am. J., 76, 674-683, doi:10.2136/sssaj2011.0160, 2012.
- 30 McGivney, E., Gustafsson, J.P., Belyazid, S., Zetterberg, T., and Löfgren, S.: Assessing the impact of acid rain and forest harvest intensity with the HD-MINTEQ model - soil chemistry of three Swedish conifer sites from 1880 to 2080, SOIL, 5, 63-77, DOI: 10.5194/soil-5-63-2019, 2019.
- 35 McLaughlin, J. W., Philips, S. A.: Soil carbon, nitrogen, and base cation cycling 17 years after whole-tree harvesting in a low-elevation red spruce (Picea rubens)-balsam fir (Abies balsamea) forested watershed in central Maine, USA, For. Ecol. Manag., 222, 234-253, 2006.
- McGivney, E., Gustafsson, J.P., Belyazid, S., Zetterberg, T., Löfgren, S.: Assessing the impact of acid rain and forest 40 harvest intensity with the HD-MINTEQ model - soil chemistry of three Swedish conifer sites from 1880 to 2080, SOIL, 5, 63-77, DOI: 10.5194/soil-5-63-2019, 2019.
- McLaughlin, J. W., and Philips, S. A.: Soil carbon, nitrogen, and base cation cycling 17 years after whole-tree harvesting in a low-elevation red spruce (Picea rubens)-balsam fir (Abies balsamea) forested watershed in central Maine, USA, For. 45 Ecol. Manag., 222, 234-253, 2006.
 - Mengel, K., and Rahmatullah: Exploitation of potassium by various crop species from primary minerals in soils rich in micas, Biol. Fertil. Soils, 17, 75-79, 1994.
- Moritsuka, N., Yanai, J., Kosaki, T.: A sensitive method for detecting the depletion of nonexchangealble potassium in the rhizosphere using a sequential extraction with 0.01 molar hydrochloric acid, Soil Science and Plant Nutrition, 48:4, 577-583, DOI: 10.1080/00380768.2002.10409241, 2002.
- Moritsuka, N., Yanai, J., Fujii, A., Sano, S., Kosaki, T.: Evaluation of readily available nonexchangeable potassium in soil 55 by sequential extractions with 0.01 molar hydrochloric acid, Soil Science and Plant Nutrition, 49:4, 631-639, DOI: 10.1080/00380768.2003.10410053, 2003.
 - Newbould, P., Russell, R. S.: Isotopic equilibration of calcium-45 with labile soil calcium. Plant Soil, 18, 239-257, 1963.
- Nezat, C.A., Blum, J.D., Yanai, R.D., Hamburg, S.P.: A sequential extraction to determine the distribution of apatite in granitoid soil mineral pools with application to weathering at the Hubbard Brook Experimental Forest, NH, USA. Appl. Geochem, 22, 11, 2406-2421, 2007.

Manuscript under review for journal SOIL

Discussion started: 25 April 2019







- Nilsson, S.I., Miller, H.G., Miller, J.D., 1982. Forest Growth as a Possible Cause of Soil and Water Acidification: An Examination of the Concepts. Oikos 39, 40-49.
- Nilsson, D., Nilsson, B., Thörnqvist, T., Bergh, J.: Amount of nutrients extracted and left behind at a clear-felled area using the fresh-stacked and dried-stacked methods of logging residue extraction, Scandinavian Journal of Forest Research, 33, 5, 437-445, DOI: 10.1080/02827581.2018.1427786, 2018.
- Olsson, M. and Lundin, L.: Determination of weathering rates and base cation budgets an example from glacial till in central Sweden. In: Changes to forest management and silvicultural techniques necessitated by forest energy production; Ed: Tham, Å. & Mård, H. Int. Energy Agency/Bioenergy agreement, Activity A1.Conventional Systems. Garpenberg 30
- Ed: Tham, Å. & Mård, H. Int. Energy Agency/Bioenergy agreement, Activity A1.Conventional Systems. Garpenberg 30 Sept. 4 Oct. 1990. Department of Forest Yield Research. SLU. Report No. 27: 111-122, 1990
 - Olofsson, J.: Base cations in forest soils: A pilot project to evaluate different extraction methods, Master thesis, UPTEC W, ISSN 1401-5765, 16031, 51 pp, http://uu.diva.org/smash/record.jsf?pid=diva2%3A1049873, 2016.
 - de Oliveira Garcia, W., Amann, T., Hartmann, J.: Increasing biomass demand enlarges negative forest nutrient budget areas in wood export regions, Scientific Reports, 8, 5280, DOI:10.1038/s41598-018-22728-5, 2018.
- Ortas, I., Güzel, N., and Ibrikçi, H.: Determination of Potassium and Magnesium Status of Soils Using Different Soil

 Extraction Procedures in the Upper Part of Mesopotamia (in the Harran Plain), Commun. Soil Sci. Plant Anal., 30, 2607-2625, 1999.
 - Posch, M., and Kurz, D.: A2M A program to compute all possible mineral modes from geochemical analyses. Comput. Geosci., 33, 563–572. doi:10.1016/j.cageo.2006.08.007, 2007.
- Richardson, J.B., Petrenko, C.L., and Friedland, A.J.: Base cations and micronutrients in forest soils along three clear-cut chronosequences in the northeastern United States, Nutr. Cycl. Agroecosys., 109, 161–179, DOI 10.1007/s10705-017-9876-4, 2017.
- 30 Rosenstock, N. P., Berner, C., Smits, M. M., Kram, P., and Wallander, H.: The role of phosphorus, magnesium and potassium availability in soil fungal exploration of mineral nutrient sources in Norway spruce forests, New Phytologist, 211, 542-553, 2016.
- Royo, J., Sebastián, F., García-Galindo, D., Gómez, M., and Díaz, M.: Large-scale analysis of GHG (greenhouse gas) reduction by means of biomass co-firing at country-scale: Application to the Spanish case, Energy, 48, 255-267, 2012.
 - Simard, R. R., de Kimpe, C. R., and Zizka, J.: The kinetics of non-exchangeable potassium and magnesium release from Quebec Soils, Can. J. Soil Sci., 69, 663-675, 1989.
- 40 Simonsson, M., Bergholm, J., Lemarchand, D., and Hillier, S.: Mineralogy and biogeochemistry of potassium in the Skogaby experimental forest, southwest Sweden: pools, fluxes and K/Rb ratios in soil and biomass, Biogeochemistry, 131, 77-102, 2016.
- Skinner, M. F., Zabowski, D., Harrison, R., Lowe, A., and Xue, D.: Measuring the cation exchange capacity of forest soils, Communications in Soil Science and Plant Analysis, 32, 1751-1764, http://dx.doi.org/10.1081/CSS-120000247, 2001.
 - Skyllberg, U., Raulund-Rasmussen, K., and Borggaard, O.K., 2001. pH buffering in acidic soils developed under Picea abies and Quercus robur effects of soil organic matter, adsorbed cations and soil solution ionic strength. Biogeochemistry 56, 51-74.
- 50 Snäll, S., and Liljefors, T.: Leachability of major elements from minerals in strong acids, Journal of Geochemical Exploration, 71, 1–12, 2000.
- Sparks, D.: Potassium Dynamics in Soils. Stewart, B. A. editor. Advances in Soil Science: Springer, New York, 1-63, 1987.
 - Starr, M. (ed) 2011. Integrated monitoring in Sweden. AMBIO 40(8):833-934.
- Stendahl, J., Snäll, S., Olsson, M. T., and Holmgren, P.: Influence of soil mineralogy and chemistry on site quality within geological regions in Sweden, Forest Ecology and Management, 170, 75–88, 2002.
 - Sutherland, R.A.: Multi-element removal from road-deposited sediments using weak hydrochloric acid, Environmental Geology, 42, 937–944, 2002.

Manuscript under review for journal SOIL

Discussion started: 25 April 2019





5



Terrer, C., Vicca, S., Hungate, B.A., Phillips, R.P., Prentice, I.C.: Mycorrhizal association as a primary control of the CO2 fertilization effect, Science, 353, 72–74, http://dx.doi. org/10.1126/science.aaf, 4610, 2016.

- Tipping, Edward. Cation binding by humic substances. Vol. 12. Cambridge University Press, 2002.
- Van Breemen, N., Driscoll, C.T., Mulder, J., 1984. Acidic deposition and internal proton sources in acidification of soils and waters. . Nature 307, 599-604.
- Vance, E. D., Brookes, P. C., and Jenkinson, D. S.: Microbial biomass measurments in forest soils: the use of the chloroform fumigation-incubation method in strongly acid soils, Soil Bio. Biochem., 19, 6, 697-702, 1987.
 - van der Heijden, G., Legout, A., Pollier, B., Ranger, J., and Dambrine, E.: The dynamics of calcium and magnesium inputs by throughfall in a forest ecosystem on base poor soil are very slow and conservative: evidence from an isotopic tracing experiment (26Mg and 44Ca), Biogeochemistry, 118, 413–442, 2014.
- Vangansbeke, P., De Schrijver, A., De Frenne, P., Verstraeten, A., Gorissen, L., and Verheyen, K.: Strong negative impacts of whole tree harvesting in pine stands on poor, sandy soils: A long-term nutrient budget modelling approach, Forest Ecology and Management, 356, 101–111, 2015.
- Vuorenmaa, J., Augustaitis, A., Beudert, B., Bochenek, W., Clarke, N., de Wit, H.A., Dirnböck, T., Frey, J., Hakola, H., Kleemola, S., Kobler, J., Krám, P., Lindroos, A.-J., Lundin, L., Löfgren, S., Marchetto, A., Pecka, T., Schulte-Bisping, H., Skotak, K., Srybny, A., Szpikowski, J., Ukonmaanaho, L., Váňa, M., Åkerblom, S., and Forsius, M.: Long-term changes (1990–2015) in the atmospheric deposition and runoff water chemistry of sulphate, inorganic nitrogen and acidity for forested catchments in Europe in relation to changes in emissions and hydrometeorological conditions. Science of The Total Environment 625, 1129-1145, 2018.
 - Warfvinge, P., Sverdrup, H.: Calculating critical loads of acid deposition with PROFILE: a steady-state soil chemistry model, Water, Air, & Soil Pollution, 63, 119–143, 1992.
- 30 Wang, M., Moore, T.R., Talbot, J., Riley, J.L.: The stoichiometry of carbon and nutrients in peat formation, Global Biogeochem. Cycles, 29, 113–121, doi:10.1002/2014GB005000, 2015.
 - Yamashita, K., Honjo, H., Nishida, M., Kimura, M., Asakawa, S.: Estimation of microbial biomass potassium in paddy field soil, Soil Science and Plant Nutrition, 60:4, 512-519, DOI: 10.1080/00380768.2014.919237, 2014.
- Yang, K., Zhu, J., Zhang, M., Yan, Q., Sun, O.J.: Soil microbial biomass carbon and nitrogen in forest ecosystems of Northeast China: a comparison between natural secondary forest and larch plantation, Journal of Plant Ecology, 3, 175-182, doi: 10.1093/jpe/rtq022, 2010.
- 40 Zetterberg, T., Köhler, S.J., Löfgren, S.: Sensitivity analyses of MAGIC modelled predictions of future impacts of wholetree harvest on soil calcium supply and stream acid neutralizing capacity, Science of The Total Environment, 494–495, 187-201, 2014.
- Zetterberg, T., Olsson, B. A., Löfgren, S., Hyvönen, R., Brandtberg, P. O.: Long-term soil calcium depletion after conventional and whole-tree harvest, For. Ecol. Manag., 369, 102–115, 2016.

50

35

Manuscript under review for journal SOIL

Discussion started: 25 April 2019 © Author(s) 2019. CC BY 4.0 License.





Table 1: Sample description for 9 samples from 3 plots, 3 depths at each plot, along the hydrology gradient at Kindla.

Soil class	Slope position	Hydrology	Soil sampling depth (cm)	Soil horizon	pH (H₂O)	C (% dw)	N (% dw)	Clay (%) (d < 0.002 mm)	Silt (%) (0.002 ≤ d < 0.02 mm)	Sand (%) (0.02 ≤ d < 2 mm)	Site Index (m)
Podzol	upslope	Groundwater recharge	0-10	E-hor	4.42	0.45	0.036	1.0	18	81	23
Podzol	upslope	Groundwater recharge	10-20	B-hor	4.92	2.11	0.094	2.6	20	77	23
Podzol	upslope	Groundwater recharge	60-70	C-hor	4.91	0.43	0.028	1.0	14	85	23
Regosol	midslope	Groundwater recharge	5-15	E-hor	4.7	0.85	0.055	1.6	18	81	24
Regosol	midslope	Groundwater recharge	20-30	B-hor	4.91	2.47	0.128	2.2	18	80	24
Regosol	midslope	Groundwater recharge	50-60	C-hor	5.15	0.91	0.043	1.6	16	82	24
Regosol	downslope	Groundwater discharge	15-20	E-hor	4.18	15.20	0.783	no data	no data	no data	25
Regosol	downslope	Groundwater discharge	40-45	B-hor	4.72	3.36	0.167	2.1	14	85	25
Regosol	downslope	Groundwater discharge	55-60	C-hor	4.94	1.74	0.099	2.0	10	89	25

Table 2: Mass-balances for the three soils collected along the hydrological gradient at Kindla based on annual fluxes of Ca, Mg, K, and Na (mg m⁻² yr⁻¹).

midslope regosol upslope podzol downslope regosol (mg/m²/yr) Κ Κ Κ Ca Mg Na Ca Mg Na Ca Mg Na weathering deposition leaching uptake, stem only 6.5 6.5 6.5 uptake, whole tree balance, stem only -23 -34 -31 -67 balance, whole tree -198 -79 -73 -243 -9 -70 -343 -9 -106 Mass balances in bold are negative, indicating a net loss of base cations from the system.

Discussion started: 25 April 2019 © Author(s) 2019. CC BY 4.0 License.





Table 3: Number of forest harvest rotations (65 yr) each base cation pool may offset net ecosystem losses for for each of three soils. All extractions were performed on the mineral soil; for BaCl2 and Aqua Regia extractions, humus samples from nearby soils were seperately sampled and anlyzed, and these humus-derived pools have been added to the mineral soil pools for comparison.

	upslope podzol					midslope regosol				downslope regosol			
H₂O extra	actable mi	neral soil											
	Ca	K	Mg	Na	Ca	K	Mg	Na	Ca	K	Mg	Na	
mg/m ²	610	2536	390	1307	1179	1104	558	1668	2564	3803	1532	5964	
rot SO	+	+	0.2	+	+	+	0.3	+	1.7	+	0.4	+	
rot WT	0.0	0.5	0.1	+	0.1	1.8	0.1	+	0.1	6.2	0.2	+	
BaCl₂ ext	ractable m	nineral soi	I										
	Ca	K	Mg	Na	Ca	K	Mg	Na	Ca	K	Mg	Na	
mg/m ²	3135	2938	709	958	11953	1244	1395	912	32474	3234	5832	4129	
rot SO	+	+	0.3	+	+	+	0.7	+	21.3	+	1.3	+	
rot WT	0.2	0.6	0.1	+	0.8	2.0	0.3	+	1.5	5.3	0.8	+	
BaCl ₂ extractable mineral soil + humus													
	Ca	K	Mg	Na	Ca	K	Mg	Na	Ca	K	Mg	Na	
mg/m ²	17657	11636	6745	1819	22942	9493	4971	1416	43553	19277	11178	5539	
rot SO	+	+	3.1	+	+	+	2.5	+	28.6	+	2.6	+	
rot WT	1.4	2.3	1.4	+	1.5	15.5	1.1	+	2.0	31.4	1.6	+	
0.2 M HC	0.2 M HCl extractable mineral soil												
	Ca	K	Mg	Na	Ca	K	Mg	Na	Ca	K	Mg	Na	
mg/m ²	106221	42055	176304	29931	104022	40035	219370	37761	156633	52285	264582	31826	
rot SO	+	+	80	+	+	+	110	+	103	+	61	+	
rot WT	8	8	37	+	7	65	48	+	7	85	38	+	
0.5 M HC	l extractat	ole minera	ıl soil										
	Ca	K	Mg	Na	Ca	K	Mg	Na	Ca	K	Mg	Na	
mg/m ²	204944	56492	256499	39574	175093	53303	295772	50811	244148	63845	307574	42683	
rot SO	+	+	117	+	+	+	148	+	160	+	71	+	
rot WT	16	11	54	+	11	87	65	+	11	104	45	+	
Aqua Reg	gia extracta	able mine	ral soil										
	Ca	K	Mg	Na	Ca	K	Mg	Na	Ca	K	Mg	Na	
mg/m ²	1266310	124126	478371	44963	1022389	111295	504097	44278	1276096	130620	496495	40348	
rot SO	+	+	218	+	+	+	252	+	838	+	115	+	
rot WT	98	24	100	+	65	182	110	+	57	213	72	+	
Aqua Reg	gia extracta	able mine	ral soil + h	umus									
	Ca	K	Mg	Na	Ca	K	Mg	Na	Ca	K	Mg	Na	
mg/m ²	1296274	139710	489987	46228	1046073	127455	512476	45400	1306294	167864	512194	44366	
rot SO	+	+	221	+	+	+	255	+	847	+	116	+	
rot WT	100	26	102	+	65	195	111	+	58	243	73	+	
5 "+"	Indicates r	no net loss											

[&]quot;+" Indicates no net loss;

[&]quot;rot SO" is the number of 65-year rotations of stem-only harvest "rot WT" is the number of 65-year rotations of whole-tree harvest

Manuscript under review for journal SOIL

Discussion started: 25 April 2019 © Author(s) 2019. CC BY 4.0 License.





Table 4 Mineral soil base cation concentrations from different soil fractions as defined by extractant and relative molar fraction of each base cation within each extraction

0.1 M BaCl ₂ (mg			v)		Molar Fract	Molar Fractional abundance			
Soil sample	Ca	K	Mg	Na	Ca	K	Mg	Na	
upslope E horizon	7.4	8.3	2.3	2.5	31%	35%	16%	18%	
upslope B_horizon	5.7	10.9	2.7	3.8	20%	40%	16%	24%	
upslope C_horizon	1.7	4.0	0.6	1.3	18%	46%	10%	25%	
midslope E_horizon	13.4	3.4	4.3	1.9	49%	13%	26%	12%	
midslope B_horizon	28.8	3.4	4.9	3.6	62%	8%	17%	13%	
midslope C_horizon	14.9	3.0	1.9	1.7	62%	13%	13%	12%	
downslope E_horizon	92.1	17.4	32.7	24.4	45%	9%	26%	21%	
downslope B_horizon	30.8	3.8	7.3	4.2	57%	7%	22%	13%	
downslope C_horizon	27.5	4.5	6.2	4.2	55%	9%	21%	15%	
Potential Mic	crobial B	vial Biomass (mg/kg dw)			Molar Fract	BC _x /BC _{tot}			
	Ca	K	Mg	Na	Ca	K	Mg	Na	
upslope E_horizon	0.44	2.15	0.07	0.05	15%	78%	4%	3%	
upslope B_horizon	2.03	10.00	0.34	0.21	15%	78%	4%	3%	
upslope C_horizon	0.41	2.02	0.07	0.04	15%	78%	4%	3%	
midslope E_horizon	0.81	4.00	0.14	0.08	15%	78%	4%	3%	
midslope B_horizon	2.38	11.71	0.40	0.25	15%	78%	4%	3%	
midslope C_horizon	0.87	4.29	0.15	0.09	15%	78%	4%	3%	
downslope E_horizon	14.62	72.04	2.45	1.52	15%	78%	4%	3%	
downslope B_horizon	3.23	15.92	0.54	0.34	15%	78%	4%	3%	
downslope C_horizon	1.67	8.25	0.28	0.17	15%	78%	4%	3%	
0.2 M HCl only (0.2 f	VI HCI - E	BaCl ₂ - mic	. bio.) (mg/kg dw)	Molar Fract	tional abu	ndance	BC _x / BC _{tot}	
	Ca	K	Mg	Na	Ca	K	Mg	Na	
upslope E_horizon	32	108	13	135	8%	28%	5%	59%	
upslope B_horizon	88	52	563	45	8%	5%	81%	7%	
upslope C_horizon	212	136	814	49	12%	8%	75%	5%	
midslope E_horizon	56	92	173	107	9%	15%	46%	30%	
midslope B_horizon	152	78	773	103	9%	5%	76%	11%	
midslope C_horizon	210	118	780	81	12%	7%	73%	8%	
downslope E_horizon	118	10	227	59	20%	2%	62%	17%	
downslope B_horizon	125	86	566	89	10%	7%	72%	12%	
downslope C_horizon	162	196	1253	70	6%	8%	81%	5%	
0.5 M HCl only (0.5	5 М НСІ	- 0.2 M H	CI) (mg/	kg dw)	Molar Fra	actional al	oundance	BC _x / BC _{tot}	
	Ca	K	Mg	Na	Ca	K	Mg	Na	
upslope E_horizon	26	29	9	38	19%	21%	11%	48%	
upslope B_horizon	105	27	202	17	21%	6%	67%	6%	
upslope C_horizon	198	58	424	21	20%	6%	70%	4%	
midslope E_horizon	54	39	52	53	20%	15%	31%	34%	
midslope B_horizon	121	25	213	14	23%	5%	67%	5%	
midslope C_horizon	156	42	340	37	19%	5%	68%	8%	
downslope E_horizon	46	25	106	30	15%	9%	59%	17%	
downslope B_horizon downslope C_horizon	84 134	30 36	47 187	38 18	32% 26%	12% 7%	30% 60%	26% 6%	
Aqua Regia only (Ac	, Pog	0 E M H	CI) (ma/k	ra dui)	Molar Fract	tional abu	ndanco	BCx/BC _{tot}	
Aqua Negla Ulliy (At	ı. neg Ca	0.5 IVI FIC	Mg	Na	Ca		Mg	Na	
upslope E horizon	287	65	114	-77	70%	16%	46%	-33%	
upslope B horizon	1381	232	719	50	48%	8%	41%	3%	
upslope C_horizon	1998	238	923	70	51%	6%	39%	3%	
midslope E horizon	517	108	212	-74	61%	13%	41%	-15%	
midslope B horizon	1387	137	542	11	57%	6%	37%	1%	
midslope C_horizon	1978	215	896	12	54%	6%	40%	1%	
downslope E horizon	651	140	279	-5	52%	12%	37%	-1%	
downslope B_horizon	893	151	396	-43	55%	10%	40%	-5%	
downslope C_horizon	1621	238	822	29	50%	7%	41%	2%	

Discussion started: 25 April 2019 © Author(s) 2019. CC BY 4.0 License.





Figure 1: Extractable contents of calcium (a), potassium (b), magnesium (c), and sodium (d) across 3 soils and 3 soil horizons obtained form six different chemical extractions. Note the log₁₀ scale on Y-axis.

5

Figure 2: Base cation pool sizes of calcium (a), potassium (b), magnesium (c), and sodium (d) across 3 soils and 3 soil horizons obtained from soil extraction (BaCl₂ extractions), differences between extractions (Aqua Regia, 0.5 M HCl, and 0.2 M HCl extractants) and extrapolated estimates (Mic_Bio – microbial biomass; estimated from SOC contents).

15

20

25

30

35

Discussion started: 25 April 2019 © Author(s) 2019. CC BY 4.0 License.





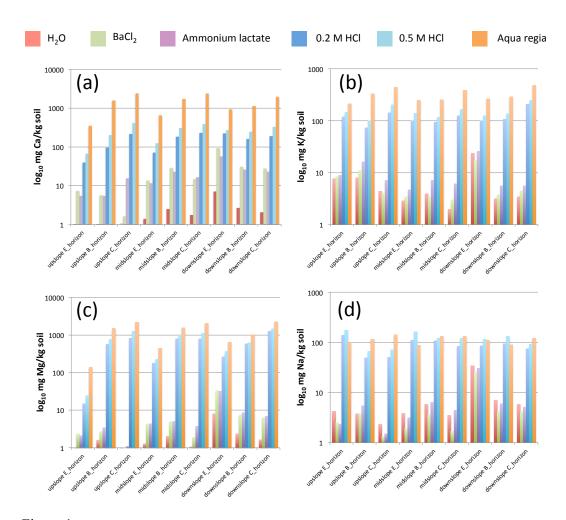


Figure 1

5

Discussion started: 25 April 2019 © Author(s) 2019. CC BY 4.0 License.





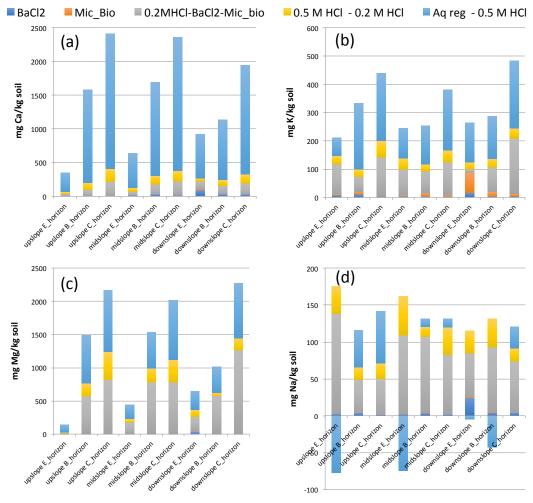


Figure 2